## Radboud Universiteit





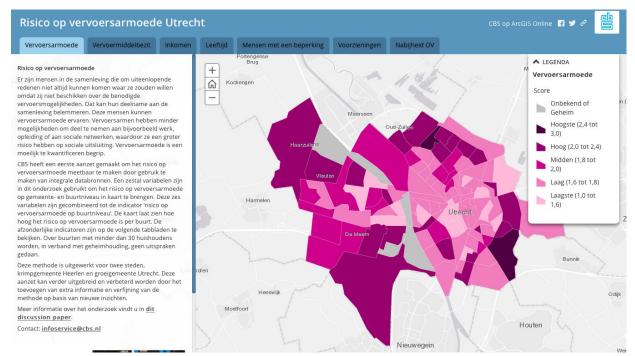
## Cycling and transport poverty in the Dutch context

Angela van der Kloof

Dublin, Velo-city 2019

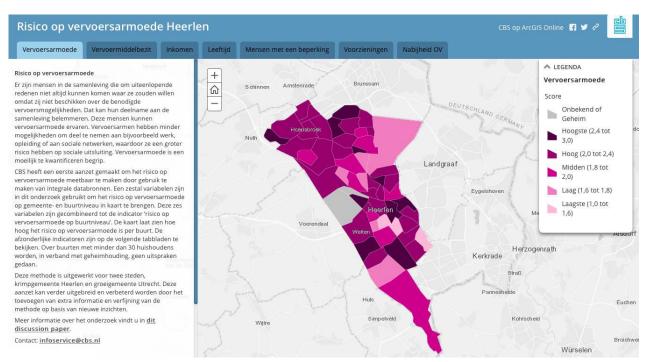


### Statistics Netherlands development of an indicator Utrecht

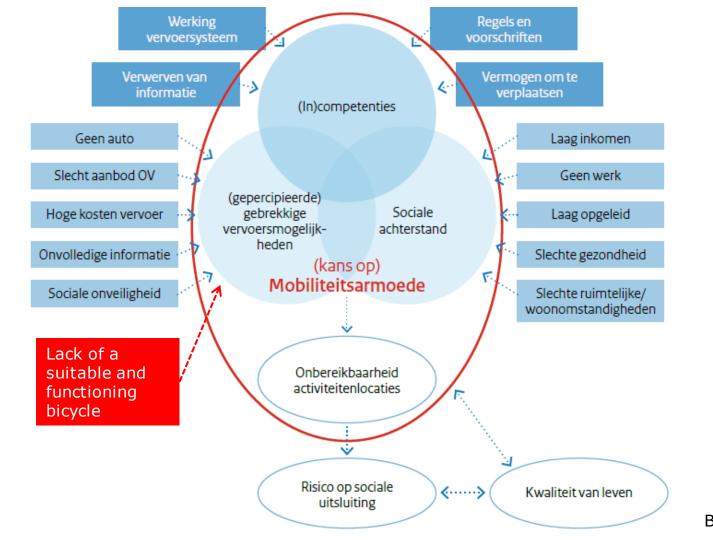




#### Heerlen





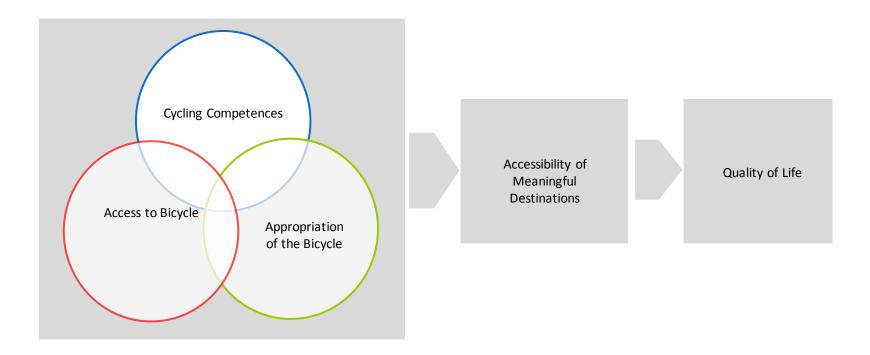


Bron: KiM, 2018

### Study in South Holland - Assumptions

- Very low incomes do not own of a car
- The lower the income, the less money to spend on transport
- The higher the age, the shorter the cycling distance
- Other criteria used are fairly high, since transport poverty is a loaded concept and we do not want to state too quickly that there is transport poverty somewhere
- For example, a 15 minute bike ride to go to daily services is acceptable

## **Types of Cycling Poverty**



Bicycle Initiatives alleviating transport poverty



# Is this a problem in the Netherlands?

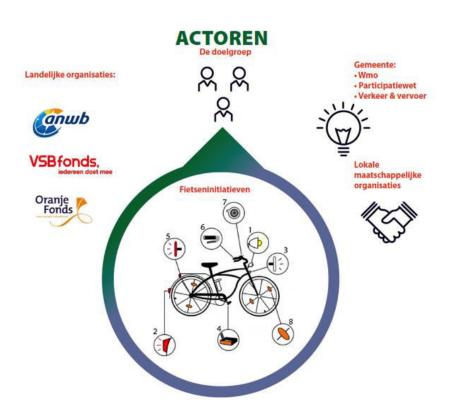
• 1.1 versus 0.6 / 0.3

0.88 versus 0.99

### Groups identified

- The working poor
- Children of poor families
- Refugees





### Actors

- The people without a suitable and functioning bicycle
- The Municipality
- Local Organizations
- National Organizations
- Bicycle Initiatives



### What can we learn?

- More attention and understanding for the groups identified
- More knowledge about transport poverty, and specifically in relation to cycling poverty
- More visibility of bicycle initiatives needed for professionals in the field who work with people in poverty
- Creating links between initiatives



## THANK YOU



ANGELA VAN DER KLOOF

a.vanderkloof@mobycon.nl

www.mobycon.com

twitter: @AngelavdKloof

https://www.researchgate.net/profile/Angela\_Kloof/co

ntributions

MOBYCON.COM