



Vision Zero for Youth in Mexico

Participatory and analytical tools to promote active and safe mobility among children

Clara Vadillo Quesada June 25th, 2019 Velo-city Dublin

Who we are

Globally

- Global non-profit
 organization
- Leaders in TOD, active mobility and public transportation

In Mexico

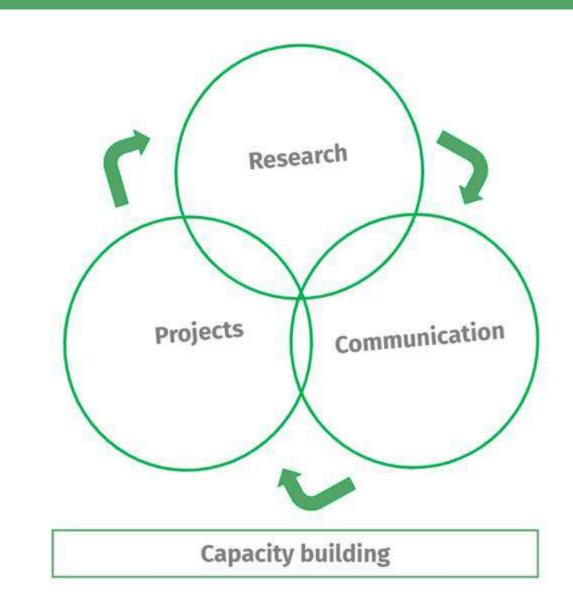
- 13 years of presence
- Part of the first PBS' planning and implementation, BRT, financing of sustainable mobility projects, road safety promoter, etc.



7 countries More than 30 years of experience


What we do

Change the status quo of mobility and urban development through complementary actions.





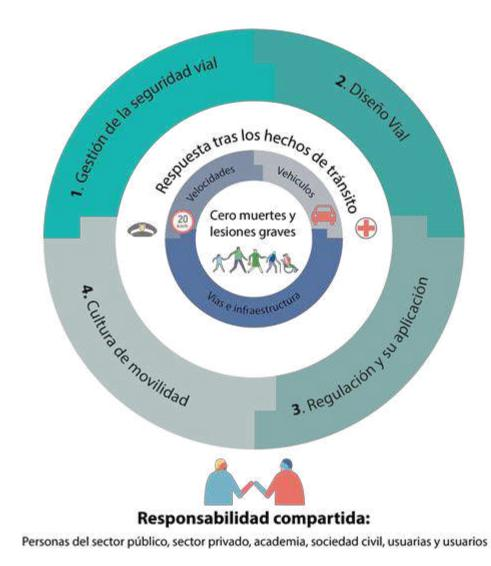
Mexican urban landscapes



In Mexico City

Adopted in 2016, adapted in 2019

Few resources were dedicated to the implementation of Vision Zero. However, current capacities for evidencebased policies are strong.



Vision Zero

Source: ITDP Mexico, 2018



Children's safety and wellbeing can turn into everyone's priority.

Our premise



Vision Zero for Youth

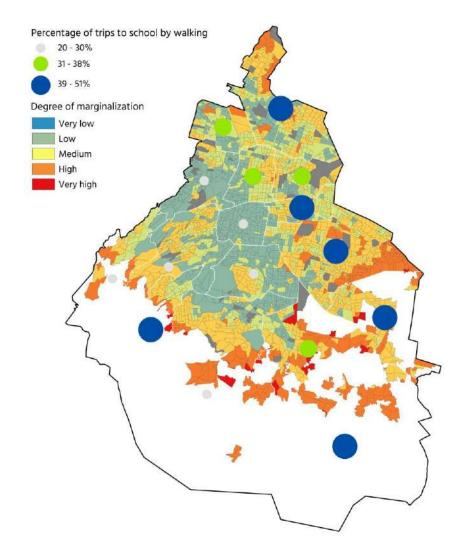


Vision Zero for Youth

Trips to school and marginalization, Mexico City

FOUNDATION

Most children walk to school, especially in peripheral areas where marginalization is higher.





Pilot project



Methodology



Participation and communication activities with school communities



Pilot project

Secundaria 4 Moisés Sáenz



Raising awareness





Adapting the curriculum





Letting children act



Letting children act






Letting children act




Getting to the streets





Getting to the streets





Walk and Bike to School Day

Secundaria 4 Moisés Sáenz

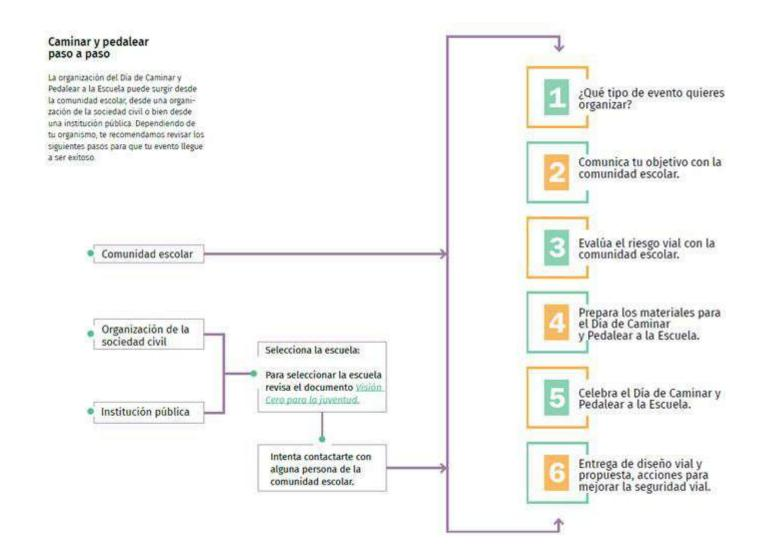
Primaria "Diego Rivera" - Jardín infantil "Luz María Serradell" - Primaria "República española" - Secundaria "René Cassin"



How to get more school communities taking action?



Methodology



Planning as a community




FOUNDATION



Walking together





















Biking to school







Spreading the message





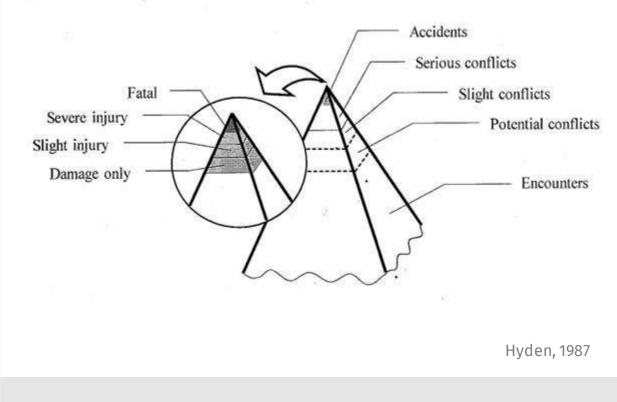
When safer school zones are built, how to measure impact?

Traffic conflict analysis

Traffic conflict

ITDP FOUNDATION

"An observational situation in which two or more road users approach each other in space and time to such an extent that a collision is imminent if their movements remain unchanged."




Analyzing conflicts before they turn into collisions.

WITDP FOUNDATION Data collection

Registry of pedestrian-vehicle conflicts

Base line in June 2019 3 weekdays Morning and afternoon shift Video recording

Post-intervention in November 2019





Data collection



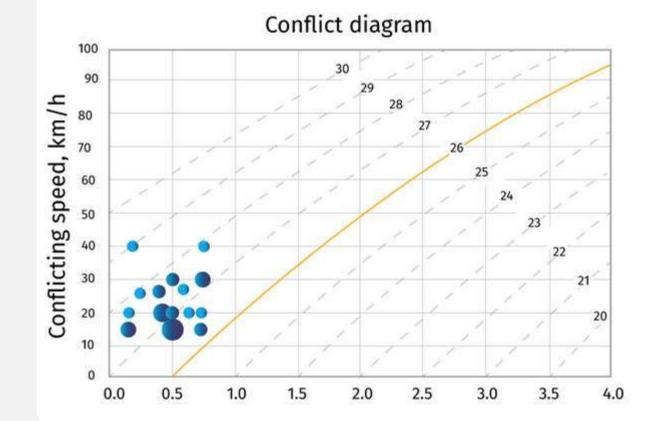
Base line results

Seriousness

	Serious conflicts				Minor conflicts			
Day	Mon	Wed	Thu	Total	Mon	Wed	Thu	Total
N°	9	13	14	36	19	16	30	65
Distribution	25%	36%	39%	100%	29%	25%	46%	100%

Base line results

Conflicts



Base line results

Vehicles involved

Private motorized vehicles are more frequently involved in serious conflicts affecting pedestrians.

	Serious conflicts							
Day	Mon	Wed	Thu	Total				
Motorc ycle	1	1	2	4				
Car	10	8	11	29				
Pesero	1	0	0	1				
School bus	0	0	1	1				
Bicycle	0	0	1	1				



Base line results

Frequency

	Serious conflicts				Minor conflicts			
Day	Mon	Wed	Thu	Total	Mon	Wed	Thu	Total
Morning S	4	7	6	17	5	6	7	18
Afternoon S	5	4	8	17	14	10	23	47

0 Conflicts

50 Conflicts

Next steps

Scaling up the project by presenting results to the community, authorities and other schools.

Replicating Vision Zero for Youth in three mid-sized Mexican cities.





Thank you!

::: itdp.org ::: @ITDP-HQ :::

::: mexico.itdp.org ::: @ITDPmx :::